【Entrance Ceremony】 Admission Ticket Application Manual For Parents and Guarantors



Sophia University

[Introduction]

Those attending the entrance ceremony at Sophia University, including students, parents, and guarantors, are required to register in advance through the ticket application system.

On the day of the ceremony, please present the QR code from your My Page at the entrance after registration for admission. This operational manual provides application and method to modify registration information for parents, and guarantors. If you have any questions or concerns, please contact "soumu kouenkai-co@sophia.ac.jp" by email, including student's name, faculty, and the email address used for registration. Additionally, please review the following important points before applying.

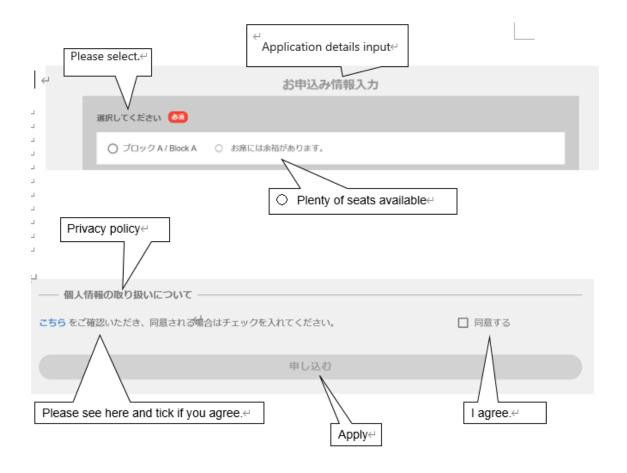
[Please note]

- •A maximum of two guests will be allowed to apply per each student. Each person will need their own QR code. Please note that each person will need to register with a different email address, even if there are two people coming together to the event.
- •Please note that in case more than three applications are confirmed for the same student, the organizer will cancel the application for the third person.
- •If you register with the following mobile carrier email addresses, you may not receive the "Registration Completed" email immediately after registration. Please register with an email address other than the following if possible. (Even if you do not receive the email, you will still be able to enter with the QR code on your My Page.)
- OO@docomo.ne.jp, OO@au.com, OO@ezweb.ne.jp
- •If you wish to change the reserved seat block after applying, please cancel the reservation once and then register again as a new application.
- •If you are unable to attend after obtaining the QR code, be sure to proceed with the cancellation process.
- •Sophia University uses the event planner system from TKP Corporation for the entrance ticket application system for the entrance ceremony. Please be aware that the name "Event Planner" and the following logo will appear on the application screen and in the registration completion email.

•At the end of the manual, there is also an Frequently Asked Questions (FAQ), so please check there as well.

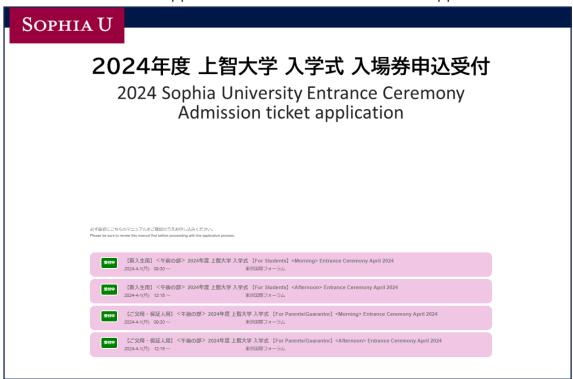
In this application site, there are certain areas where it is impossible to display anything other than Japanese due to system limitations. Here is the English translation for those parts.





<Application for Admission Ticket (QR Code)>

① Select the relevant application from the admission ticket application sites.



There are options for "For Students" and "Parents/Guardians," each divided into "Morning" or "Afternoon" Please apply from the "For Parents/Guarantor" section.



Morning

Faculty: Humanities, Economics, Global Studies, Science and Technology. **Graduate School:** Humanities, Applied Religious Studies, Economics, Science and Technology.

Afternoon

Faculty: Theology, Human Sciences, Law, Foreign Studies, Liberal Arts.

Graduate School: Theology, Human Sciences, Law, "Languages and Linguistics",

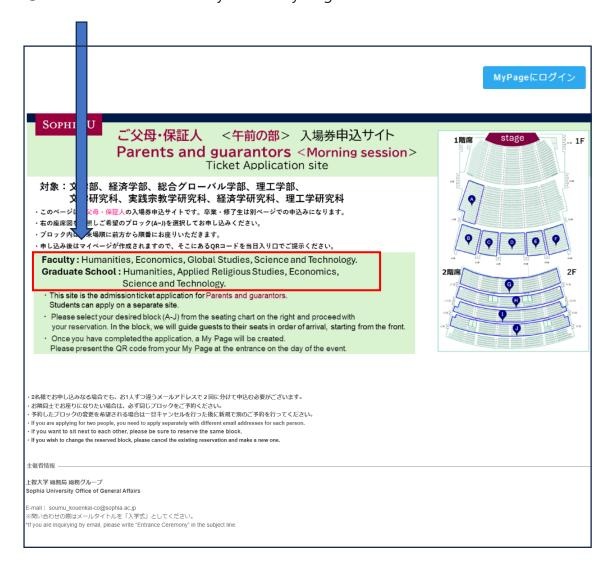
Global Studies, Global Environmental Studies, Applied Data Science.

Course: Midwifery.

②Please check the display and click on the appropriate category (pink section) to proceed to the application page.

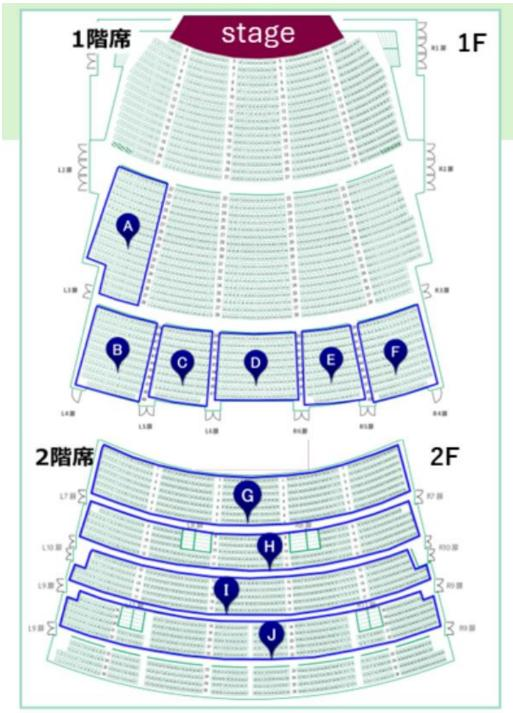
You will be directed to a screen as below.

3Please confirm if there is your faculty or graduate school.



XThis manual provides an example of the morning session for the department.

④Please select the block where you would like to be seated from the seating chart of the Tokyo International Forum. Please note that you can choose seats on the first floor or the second floor.



There are no assigned seats within the block, but you will be seated on a first-come, first-served basis.

⑤Please check the block you would like to sit in.



The display on the right Japanese part is as follows:

- お席に余裕があります → There are plenty of seats available in the block.
- 6 (Number) × 満席
- → The remaining number of seats is quite low.

× 満席

→ The block is fully booked.

©Please input the required information.

- Your email address will serve as the login ID for accessing your My Page.
- One email address is required for each individual application.
- Please also remember your password, as it will be required to log in to your My Page. It is recommended to keep a note of it to avoid forgetting.
- Both your name and the student's name are required.



If you are applying for two people, we kindly ask you to apply for each separately.

ill you wish to be seated together with someone, please select the same block during each of your individual registrations.

⑦Please confirm your agreement to the Privacy Policy by checking the box marked "ロ同意する" and then click the "申し込む" button.

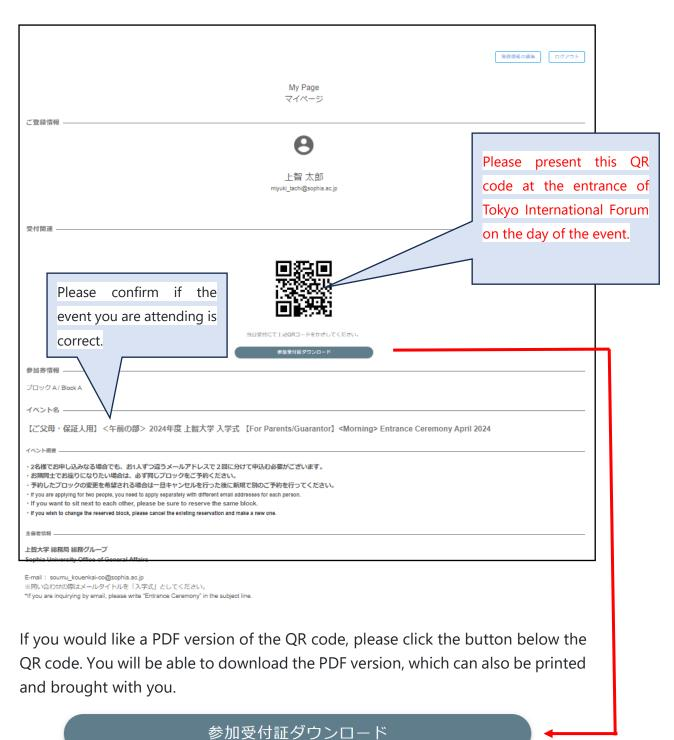


Please click "OK" when this prompt appears.



When the following instructions appear, please click "OK."





Once your registration is complete, a confirmation email will be sent to the email address you provided. Even if you do not receive the email, you can still enter with the QR code on your My Page.

<After completion of registration>

How to log in to my page

When you return to the application site, you will find a "My Page にログイン" button at the top right of the site. Please click on it.

MyPageにログイン

MyPageにログイン

stage

SOPHIA U

ご父母・保証人 <午前の部> 入場券申込サイト Parents and guarantors < Morning session > Ticket Application site

対象:文学部、経済学部、総合グローバル学部、理工学部、 文学研究科、実践宗教学研究科、経済学研究科、理工学研究科

- ・このページはご父母・保証人の入場券申込サイトです。卒業・修了生は別ページでの申込みになります。
- ・右の座席図を参照しご希望のプロック(A~J)を選択してお申し込みください。
- ・プロック内はご来場順に前方から順番にお座りいただきます。
- ・申し込み後はマイページが作成されますので、そこにあるQRコードを当日入り口でご提示ください。

Faculty: Humanities, Economics, Global Studies, Science and Technology. Graduate School: Humanities, Applied Religious Studies, Economics, Science and Technology.

- · This site is the admission ticket application for Parents and guarantors. Students can apply on a separate site.
- $\cdot \ \, \text{Please select your desired block (A-J) from the seating chart on the right and proceed with}$ your reservation. In the block, we will guide guests to their seats in order of arrival, starting from the front.
- Once you have completed the application, a My Page will be created.

 Please present the QR code from your My Page at the entrance on the day of the event.



- ・2名様でお申し込みなる場合でも、お1人ずつ違うメールアドレスで2回に分けて申込む必要がございます。
- お練問士でお繰りになったい場合は、必ず同じプロックをご予約ください。 予約したプロックの変更を希望される場合は一旦キャンセルを行った後に振飛で帰のご予約を行ってください。
- If you are applying for two people, you need to apply separately with different email addresses for oil from warm to sit next to each other, please be sure to reserve the same block.

 If you wish to change the reserved block, please cancel the existing reservation and make a new or

上哲大学 時務局 時務グループ Sophia University Office of General Affairs

E-mail : sournu_kouenkai.co@sophia.ac.jp ※勝い合わせの際はメールタイトルを「入字式」としてください。 "If you are inquirying by email, please write "Entrance Ceremony" in the subject line.

②Please enter the email address and password you used during registration to log in.



③You will see your My Page and a QR code displayed.



If you want to cancel (or temporarily cancel to change the block)

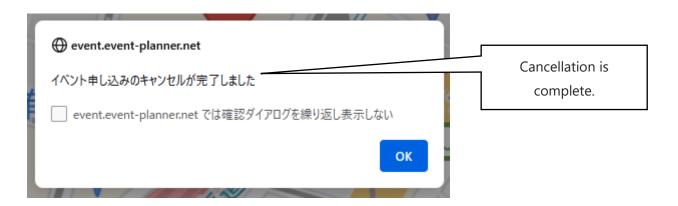
① Please click on"申し込みをキャンセル"button at the bottom of the My Page.



② When the confirmation message appears, please click "OK "to cancel.



③ Once this prompt appears, the cancellation is complete.



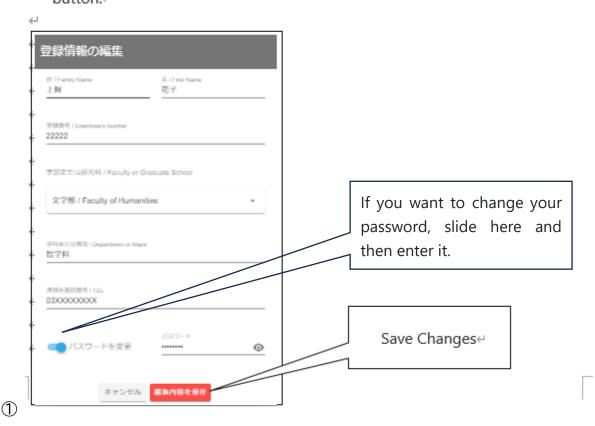
If you want to change your registration information, please follow these steps:

If you want to change your registered information such as your name, student's name, contact details, faculty/graduate school, department/major, or password, it is possible to do so. However, if you want to change your block, you will need to cancel and reapply for a new one.

① After logging into your account, please click on the "登録情報の編集" button located in the upper right corner of the My Page.



② Please make the necessary modifications and press the "登録内容を保存" button.←



< Frequently Asked Questions >

Q: I have completed the registration, but I have not received the application acceptance email.

A: You are supposed to receive a reply from the email address <u>noreply@event-planner.net</u>. Please check your spam/junk mail folder just in case. Additionally, if you have registered using the following mobile carrier email addresses, you may not receive the email. We recommend registering an email address other than those listed below, if possible: OO@docomo.ne.jp, OO@au.com, OO@ezweb.ne.jp.

Even if you do not receive the email, a QR code will be issued on your My Page, so you can enter on the day of the event.

Q: What should I do if I need special support for seating on the day of the event due to certain circumstances?

A: Please send an email to soumu kouenkai-co@sophia.ac.jp with your name, faculty, and the email address you used when applying.

Q: Can I change the block I reserved once?

A: Please cancel your existing reservation and make a new reservation for a different block. You can cancel from My Page.

Q: I can no longer attend after making a reservation. What should I do?

A: Please cancel from My Page. If you are unable to attend on the day of the event, please cancel as soon as you know.

Q: Can someone other than parents be registered as parents or guardians?

A: As a general rule, we ask for the presence of your parents or guardians. However, if your parents or guardians are unable to attend and there is someone else you would like to invite, such as a benefactor, please contact us.

Q: I want to modify my registration information.

A: You can modify your name, contact information, faculty, department/major, and password from My Page. However, if you want to change the block, you will need to cancel and reapply for a new reservation.